

# **Demand for Higher-Education Programs**



# Agenda

What is a Program Evaluation System?

**Student Demand** 

**National Employment: Current Indicators** 

Local Matters: Georgia, Montana, Virginia

**Live Program Evaluation** 

**Summary** 

An academic Program Evaluation System enables growth and sustainable financials.





# Agenda

What is a Program Evaluation System?

**Student Demand** 

**National Employment: Current Indicators** 

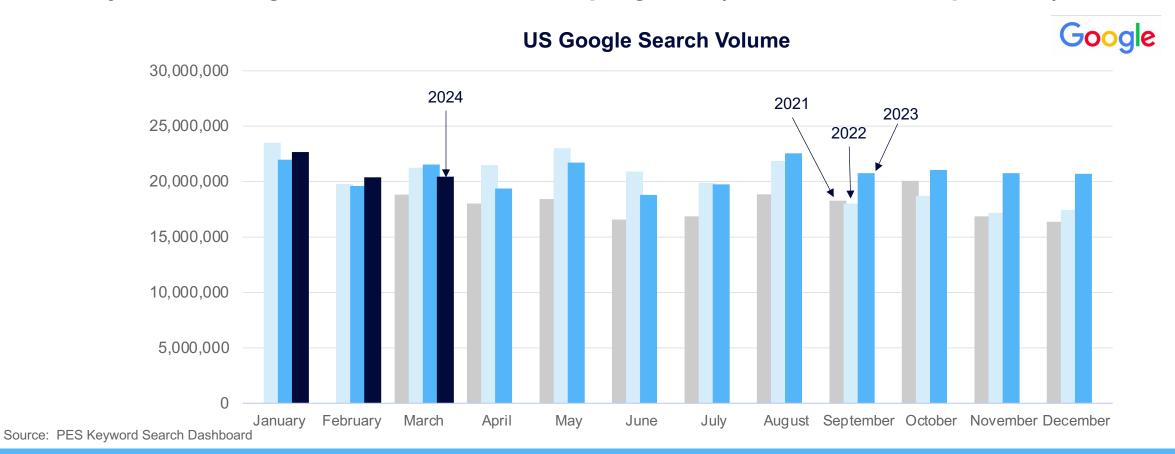
Local Matters: Georgia, Montana, Virginia

**Summary** 



# "Google" Search Trends: Programs

Gray tracks Google searches for over 900 programs (90% of all US completions).



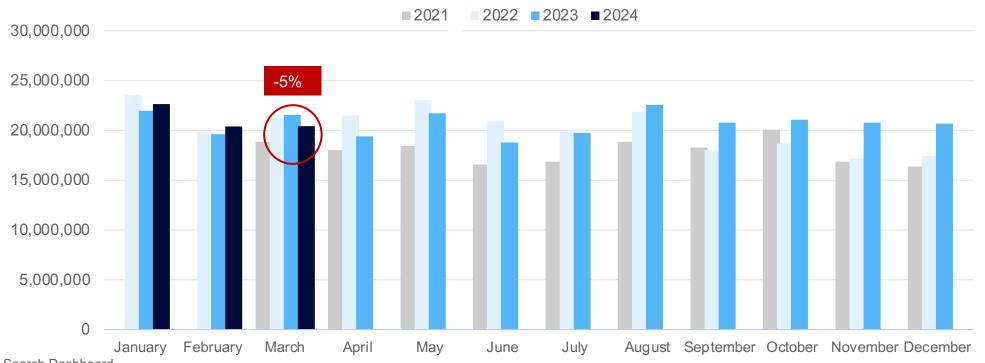


# **Google Search Trends: Programs**

In March 2024, Google searches dropped 5% year-over-year.

### **US Google Search Volume**



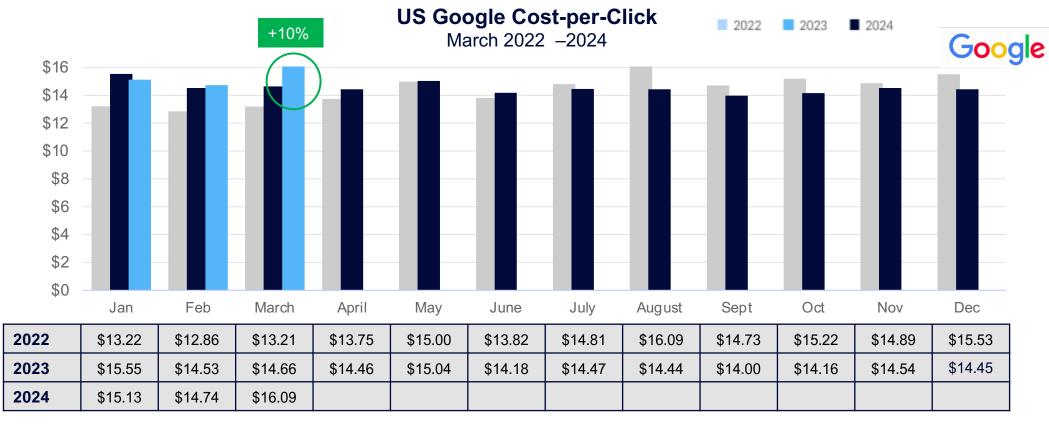


Source: PES Keyword Search Dashboard



# **Google Search Trends: Cost-per-Click**

In March 2024, the average Google cost-per-click increased 10% year-over-year.



Source: PES Keyword Search Dashboard





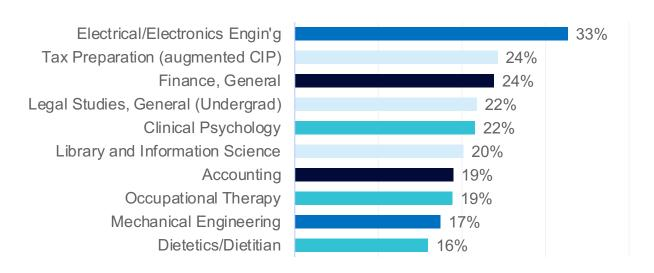
# Google searches for Academic Programs.


### In March, searches for Electrical Engineering programs increased 33% year-over-year.

Business programs had the highest volume of searches at 580,000 but dropped 5% year-over-year.

#### **US Fastest-Growing Programs**

March 2024 YoY





Source: PES Keyword Search Dashboard \*Minimum 10,000 searches March 2023



### **Fall New Enrollment**

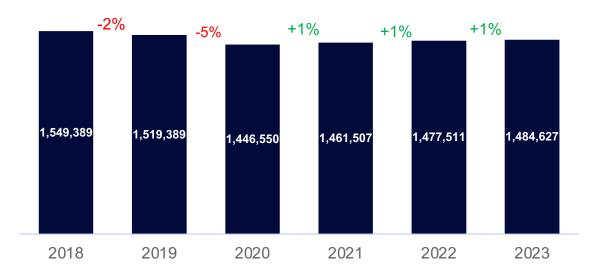
### In Fall 2023, US new student enrollment rose 1% at the bachelor's level.

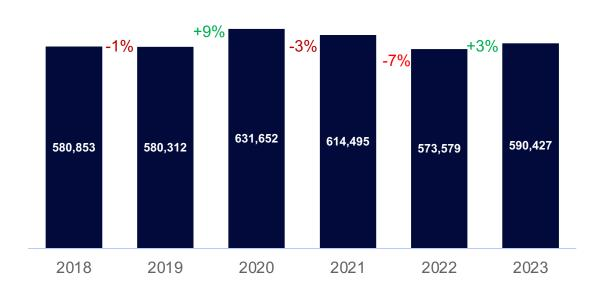
Master's program enrollment rose 3%.

#### **US New Fall Enrollment**

Bachelor's 2018 - 2023

US New Fall Enrollment Master's 2018 - 2023





Source: PES Student Enrollment Dashboard

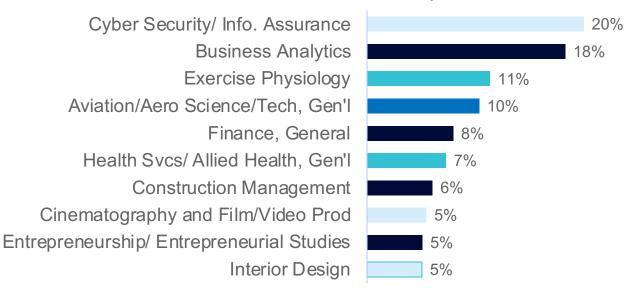


# Bachelor's: Fall 2018 to 2023, Fastest-Growing New Enrollment

From Fall 2018 to Fall 2023, Cyber Security grew an average of 20% annually.

#### **US Fastest-Growing New Enrollment\***

Bachelor's Programs Fall 2023 5-year CAGR



STEM 1
Health 2
Business Related 4
Other 3

Source: PES Program Enrollment Dashboard \*Minimum enrollment Fall 2018: 2,000

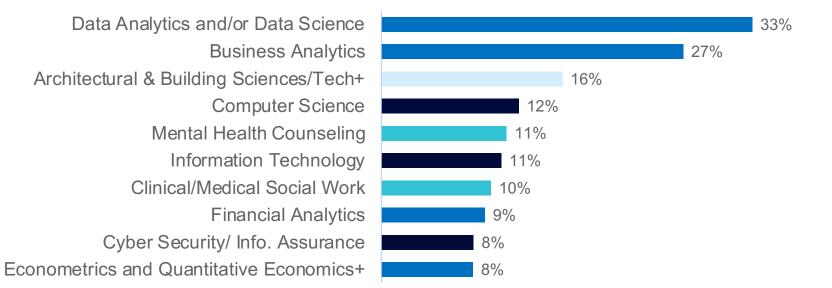


# Master's: Fall 2018 to Fall 2023 Fastest-Growing New Enrollment

From Fall 2018 to Fall 2023, Data Analytics/Data Science grew an average of 33% annually.



Master's Programs
Fall 2023 5-year Annual Growth Rate





\*Minimum enrollment Fall 2018: 1,000

<sup>+</sup>CIP code change: Architecture and Economics for STEM designation



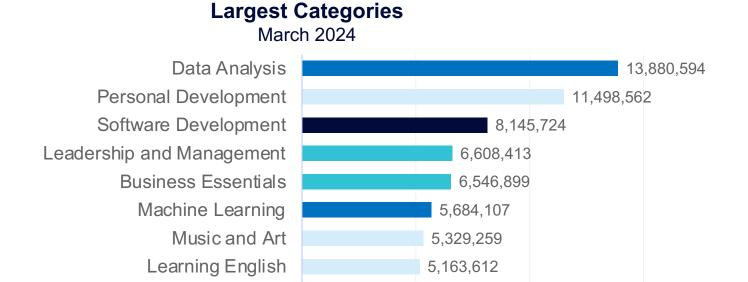
### Non-Degree Demand: Coursera

### In March 2024, Coursera added 1.18 million learners.

• Five of the 10 most popular course areas were in data and tech.

Mobile and Web Development

Algorithms



4,102,018

4,070,041



Source: PES Non-Degree Dashboard, Coursera



### **Certificates on Coursera**

A Human Resources certificate prepares learners for today's job market demand.

### **HRCI Human Resource Associate Professional** Certificate Launch your career in Human Resources. In this program, you'll learn in-demand skills for a career as an Human Resource Associate. No degree or prior experience needed. ズム Taught in English | 22 languages available | Some content may not be translated Instructors: Rachel Landers +3 more **Enroll for Free** Financial aid available Starts Apr 23 **39,500** already enrolled **Skill Outcomes Employee Relations Training Development Performance Management** Recruitment

**Compliance Strategy** 

### **Human Resource Specialists**





\*Includes requirements, reporting, management, ADA, Affirmative Action, Bank, CARF, and Auditing.

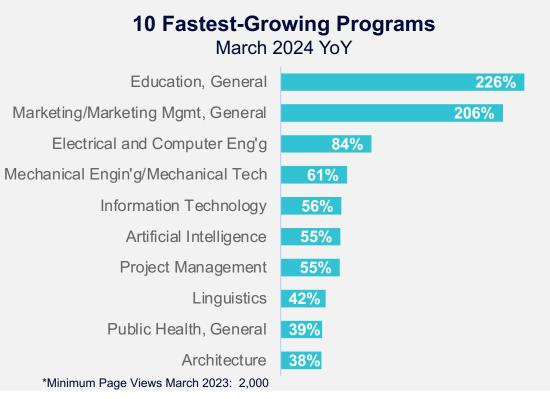


### **International Student Demand**

In March, international student interest in US bachelor's and master's programs increased 11% year-over-year.



The fastest-growing program year-over-year was Education.\*



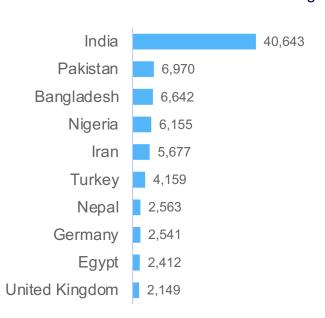
Source: PES International Student Demand Dashboard (excludes China)

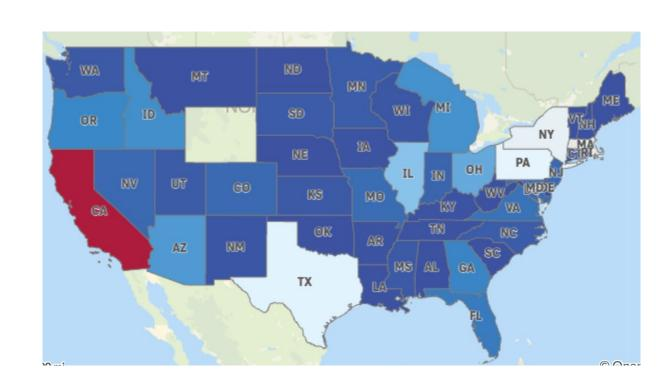


# **International Page Views: Artificial Intelligence**

India led in page views for Artificial Intelligence. California is the Most Popular Destination.

# Highest International Page Views by Originating Country Artificial Intelligence, March 2024





Source: PES International Student Demand Dashboard (excludes China)



# Agenda

What is a Program Evaluation System?

**Student Demand** 

**National Employment: Current Indicators** 

Local Matters: Georgia, Montana, Virginia

**Live Program Evaluation** 

Summary



# Commonly available data sources only count direct prep jobs.

### In a traditional construct, Music majors enter two occupations.

- Gray DI data on over 130,000 graduates of this bachelor's program identifies 774 occupations.
- It also identifies 147 industries and 207,394 companies.

### Myth

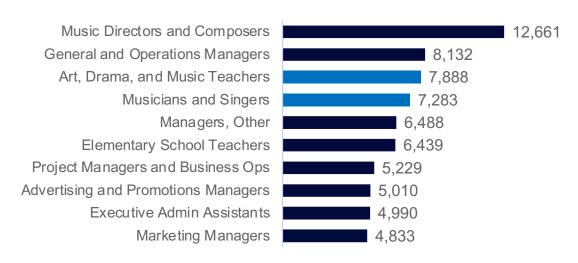
#### **NCES**

**Musicians and Singers** 

**Secondary School teachers** 

(Except Special and Career/Technical)

# Reality Highest Volume of Occupations, First Four Years Music, General



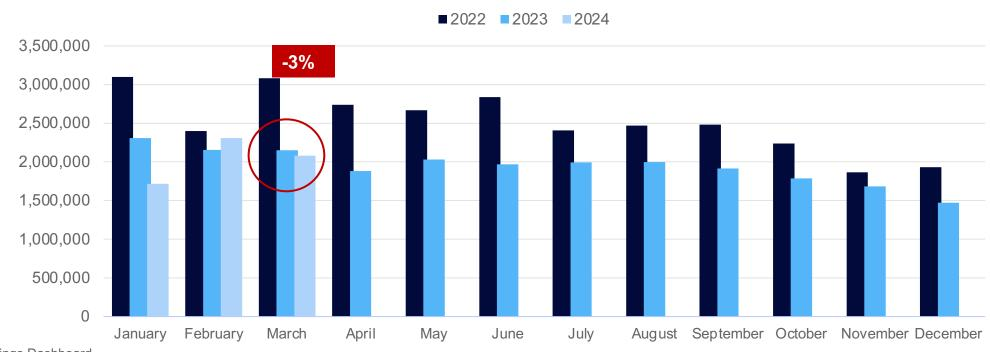
Source: NCES, People Profile Data, Gray DI analysis



# **US Job Postings Trends**

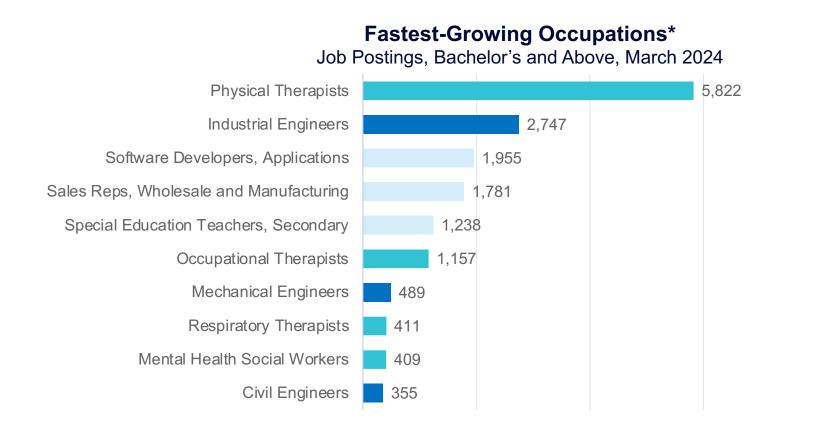
In March 2024, job postings declined 3% year-over-year.








# Which occupations have growing demand? Therapists.



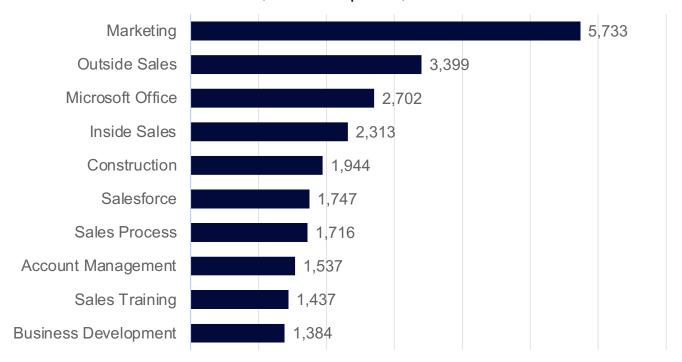




### What skills are in demand for Sales Reps in Wholesale and Manufacturing, bachelor's level?

Highest Skills Volume in Job Postings for Sales Reps, Manufacturing

Bachelor's level, Jan 1 – April 24, 2024





# What skills will lead to lucrative careers for my Organizational Leadership graduates?

Search job postings by keyword "leadership" to discover high-paying skills.





# Agenda

What is a Program Evaluation System?

**Student Demand** 

**National Employment: Current Indicators** 

Local Matters: Georgia, Montana, Virginia

**Live Program Evaluation** 

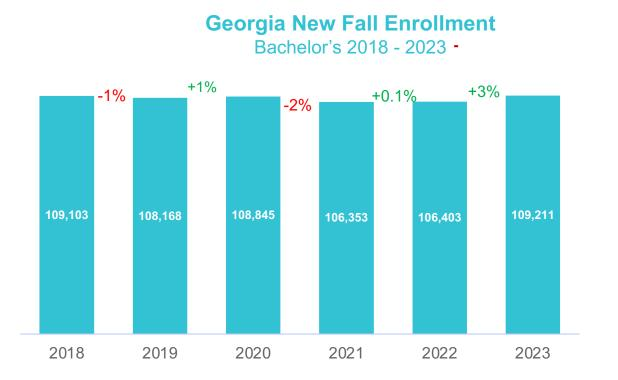
Summary





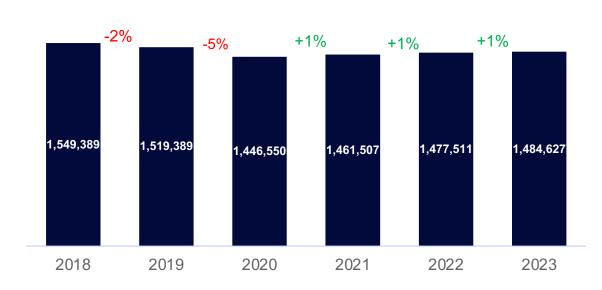
# State, county, and city data can differ from national data.

In Fall 2023, Georgia bachelor's new enrollment growth was higher than US growth year-over-year.



### US New Fall Enrollment

Bachelor's 2018 - 2023



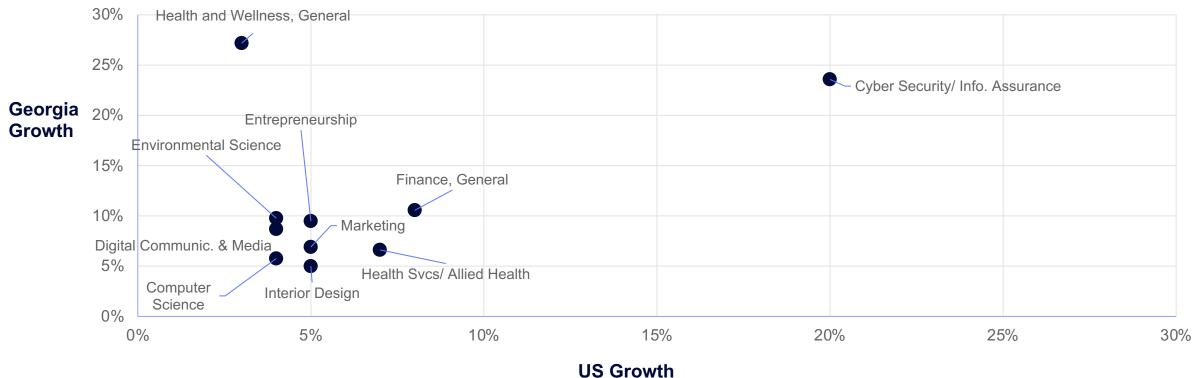
Source: PES Student Enrollment Dashboard



# Bachelor's New Enrollment Five-Year Average Annual Growth: Georgia vs. US

#### Georgia vs US Annual New Enrollment Growth, Fall 2018 - 2023

By Georgia's 10 Fastest-Growing Programs



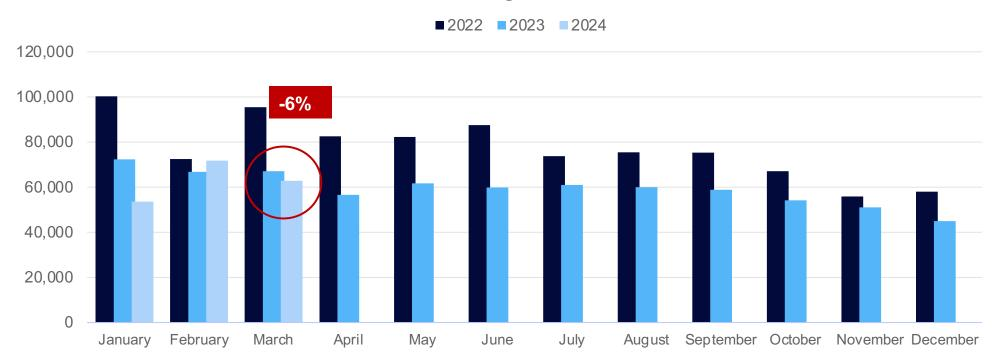
Source: PES Program Enrollment Dashboard



### **Georgia Job Postings Trends**

In March 2024, job postings declined 6% year-over-year – three more points than the US.







# **Georgia Job Trends**

In March, General and Operations Manager jobs grew by 252 postings year-over-year.



Source: PES Job Postings Dashboard

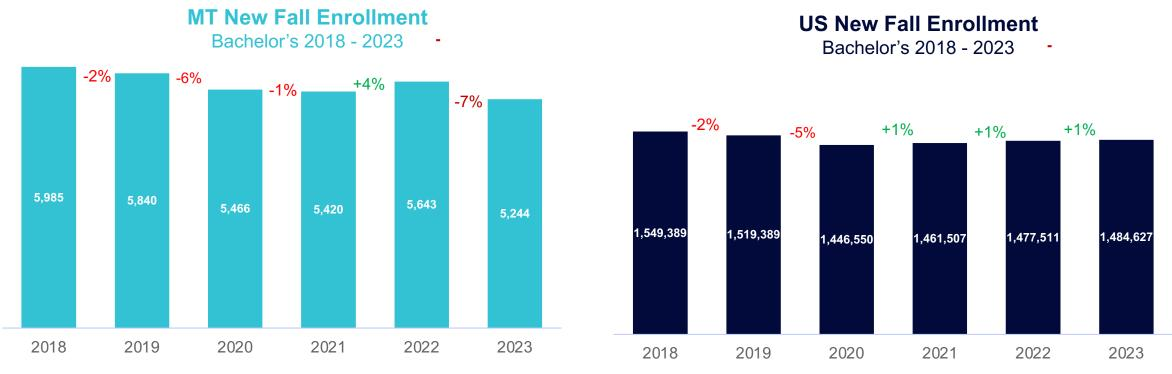
\*Excludes Unskilled Labor Bachelor's and Above





# State, county, and city data can differ from national data.


In Fall 2023, Montana's new fall enrollment fell 7% year-over-year.



Source: PES Student Enrollment Dashboard



In Fall 2022, more than 6,400 MT students enrolled in online out-of-state institutions. Western Governors won almost 1,000 students alone.



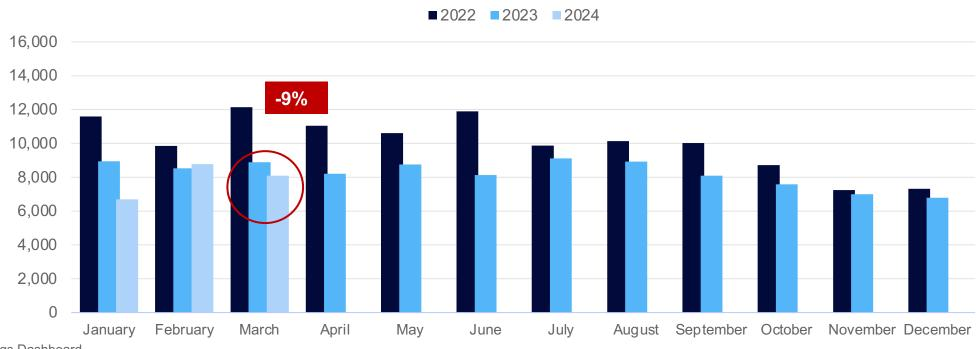
Source: NC-SARA, Gray DI analysis



# **Montana Job Postings**

In March, Montana job postings declined 9% year-over-year – six points more than the US.







# **Montana Job Posting Trends**

In March, Wholesale and Manufacturing jobs grew by 25 postings year-over-year.



Source: PES Job Postings Dashboard

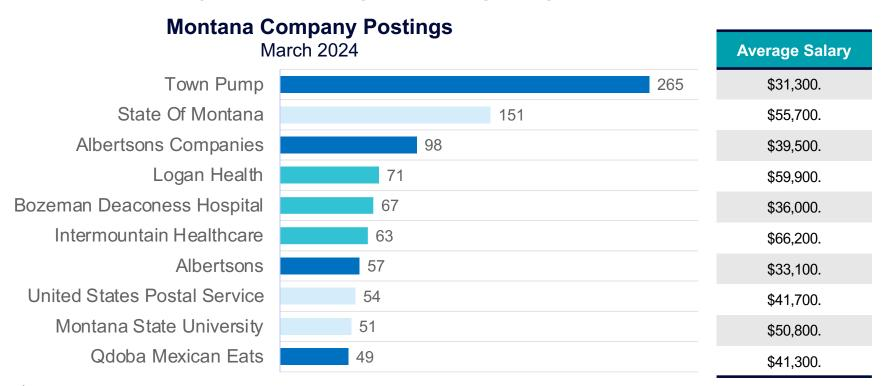
\*excludes unskilled labor Bachelor's and Master's level



# Montana companies

### In March, Town Pump had the highest number of job postings.

Bozeman Deaconess Hospital jobs had the highest average wages.



Source: PES Job Postings Dashboard

4

2

Health

Retail

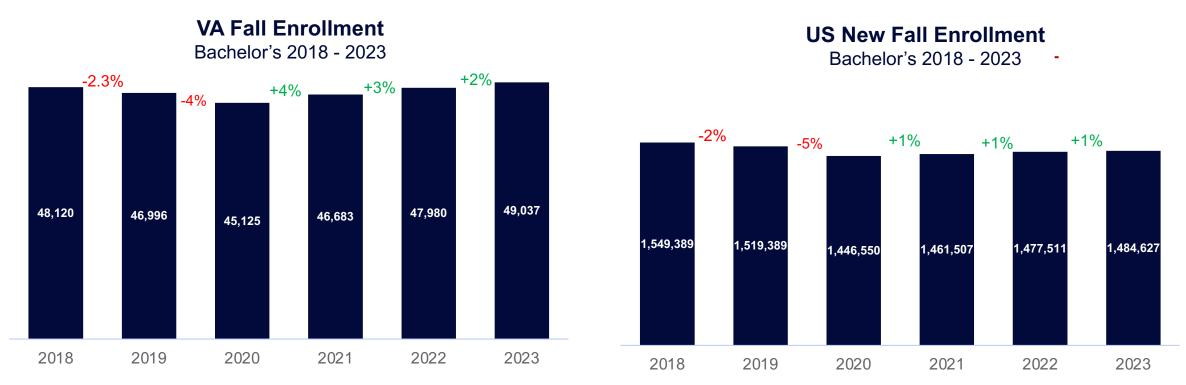
Other





# State, county, and city data can differ from national data.

In Fall 2023, Virginia bachelor's new enrollment growth was one point higher than US growth.



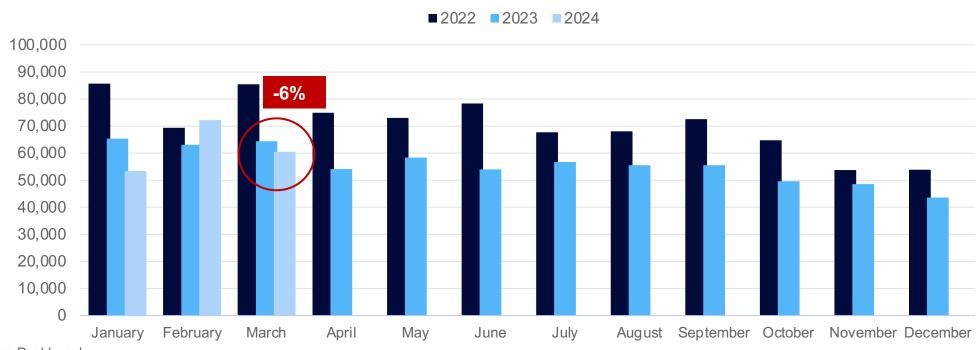
Source: PES Student Enrollment Dashboard



# **Virginia Job Postings Trends**

In March, job postings declined 6% year-over-year – three points more than the US.







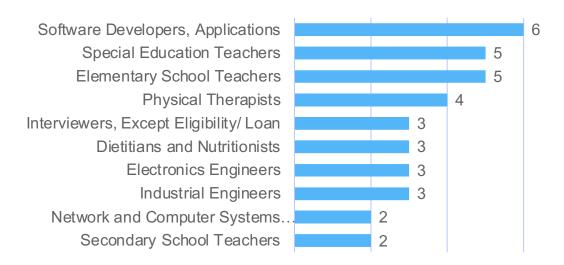
# Job Postings: Prince William and Virginia Beach Counties.

### Job postings growth can vary significantly by county.

The 10 fastest-growing jobs in each county had no overlap.

# Fastest-Growing Job Postings Prince William County

Unit Change, March 2024 YoY



#### Fastest-Growing Job Postings Virginia Beach

Unit Change, March 2024 YoY





# How do I validate high demand for the skill "adaptability?"

### Adaptability is this year's top in-demand skill.\*

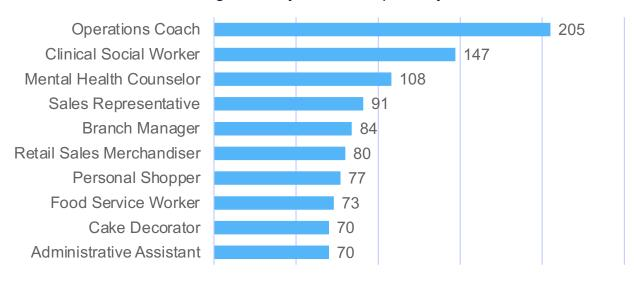
In Virginia, adaptability is in high demand in diverse industries.

# VA Industries with Highest Job Volume Requiring "Adaptability"

Industry	# of Postings
Healthcare	1,450
Retail and Wholesale	1,280
Financial Services	723
Restaurant and Food Service	699
Human Resources and Staffing	466

### **Highest Job Postings Volume**

Virginia, Keyword "Adaptability"



\*https://finance.yahoo.com/news/bad-news-graduates-linkedin-says-140000423.html

# Agenda

What is a Program Evaluation System?

Student Demand

- Google
- Enrollment
- Non-Degree
- International Student Demand

National Employment: Current Indicators

Local Matters: Georgia, Montana, Virginia

**Live Program Evaluation** 

**Summary** 



### **Summary**

- In March, Google searches for academic programs dropped 5% year-over-year.
  - Electrical Engineering grew 33%.
  - Google cost-per-click rose by 10%.
- In Fall 2023, new enrollment in bachelor's programs rose by 1%.
  - Master's new enrollment rose by 3%.
- From 2018 2023, bachelor's new enrollment in Cyber Security rose 20% annually.
  - For Master's programs, Data Analytics/Data Science rose 33%.
- In March, US job postings fell 3% year-over-year.
  - Graduates of Bachelor's in Music programs don't go into two occupations; they go into 774.
- Academic program data can vary significantly by state.
  - Track national online competitors to learn if they are taking students out of your state.
  - Enrollment and employment trends can vary significantly by location.
- Please reach out for a job posting description search report or the state-specific data for your state.



### The Book



### **The Course**



# **Upcoming webinars**

Topic	Date
Demand Trends Webcast:	Wednesday
Community Colleges	May 29 <sup>th</sup> at 2 PM ET
Demand Trends Webcast:	Thursday
Bachelor's and Above	May 30 <sup>th</sup> at 2 PM ET

### **Podcast**



Listen on



