

Demand for Higher-Education Programs: Community Colleges

April 23rd, 2025

What is a Program Evaluation System?

Student Demand

Employment: Current Indicators

Nuventive Program Management



Program Evaluation System Overview



What is a Program Evaluation System?

Student Demand: Google

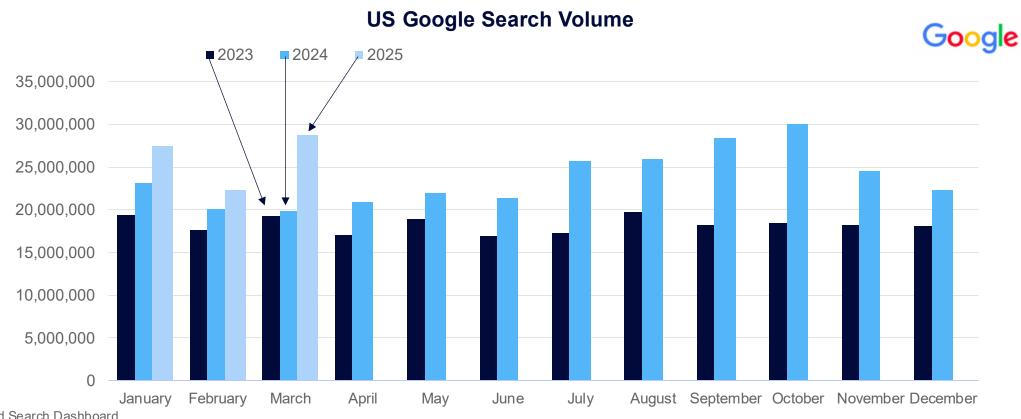
Employment: Current Indicators

Nuventive Program Management



Google Search Trends: Programs

Gray DI tracks searches for over 900 programs (90% of all US completions).

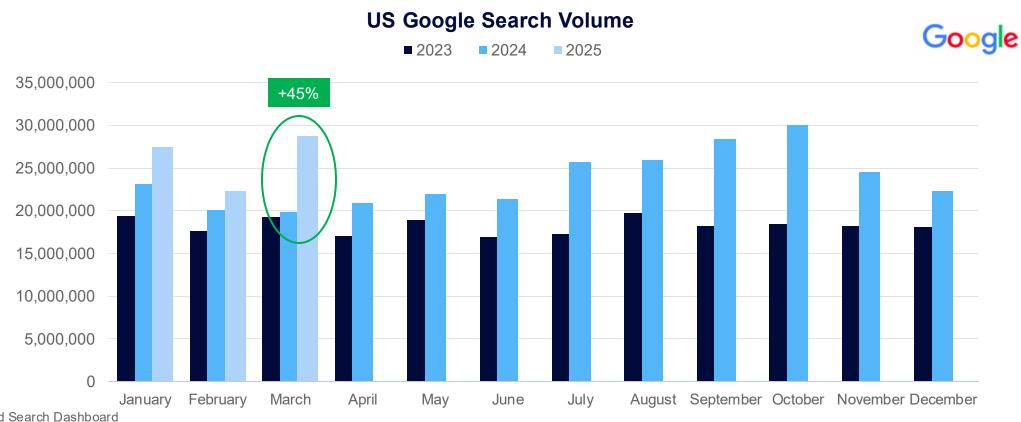


Source: PES Keyword Search Dashboard



Google Search Trends: Programs

In March 2025, Google searches for academic programs grew 45% year-over-year.

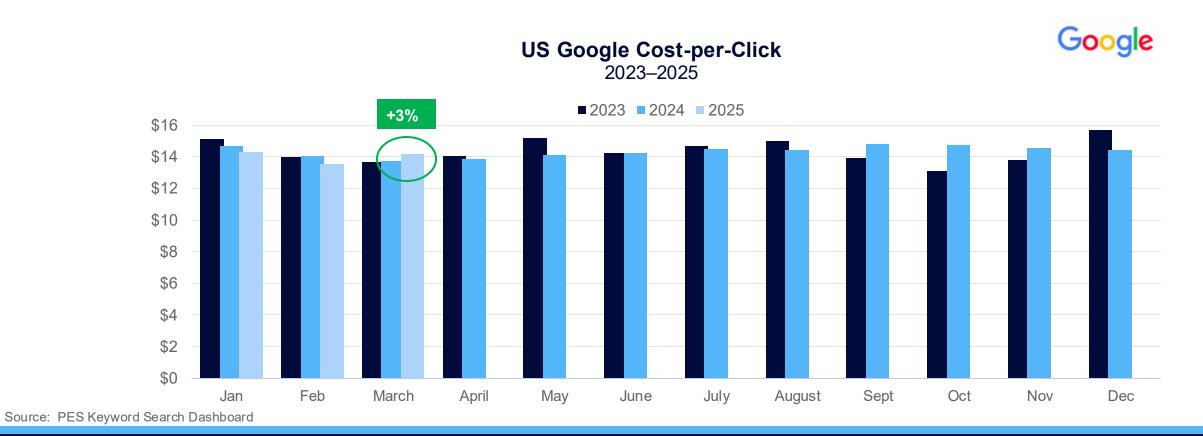


Source: PES Keyword Search Dashboard



Google Search Trends: Cost-per-Click

In March 2025, the average Google cost-per-click rose 3% year-over-year.



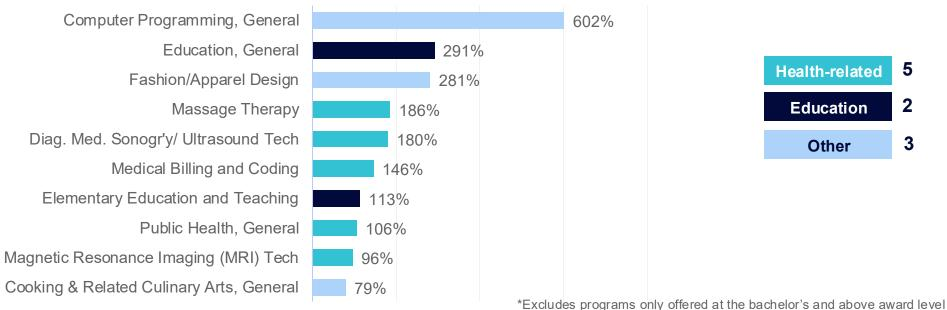


Google: Programs with Fastest-Growing US Search Volumes

In March, searches for Computer Programming rose 602% year-over-year.







Source: PES Keyword Search Dashboard

*Excludes programs only offered at the bachelor's and above award lev

Minimum 25,000 searches in March 2024

What is a Program Evaluation System?

Student Demand: Enrollment

Employment: Current Indicators

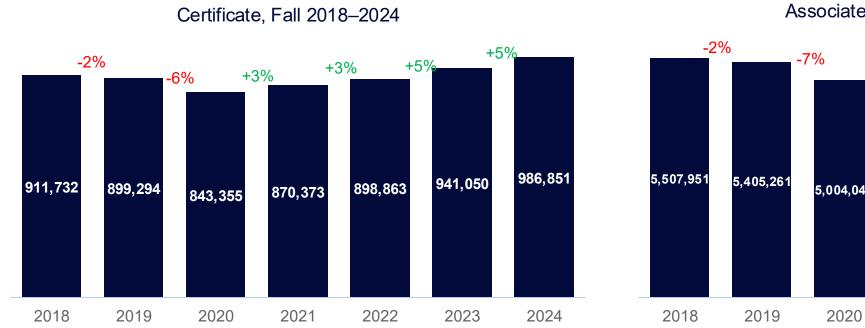
Nuventive Program Management



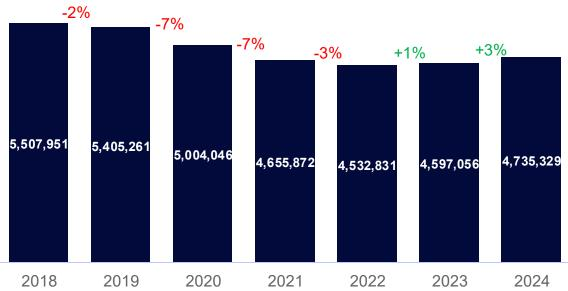
Fall 2024 Total Enrollment: Good News!

US Total Enrollment

In Fall 2024, certificate total enrollment rose 5%; associate enrollment rose 3%.



US Total Enrollment Associate, Fall 2018–2024



Source: PES Program Enrollment Dashboard

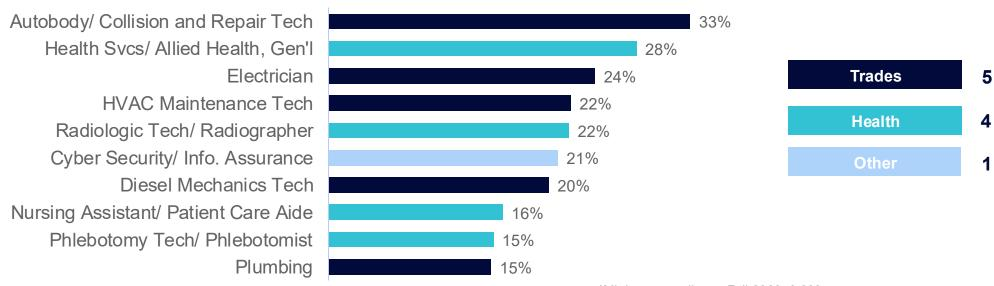


Undergraduate Certificates: Fall 2024 Year-over-Year Growth

In Fall 2024, Autobody/Collision and Repair Tech enrollment grew 33% year-over-year.

US Fastest-Growing Enrollment*

Undergraduate Certificate Programs
Fall 2024 YoY



*Minimum enrollment Fall 2023: 3,000

Source: PES Program Enrollment Dashboard

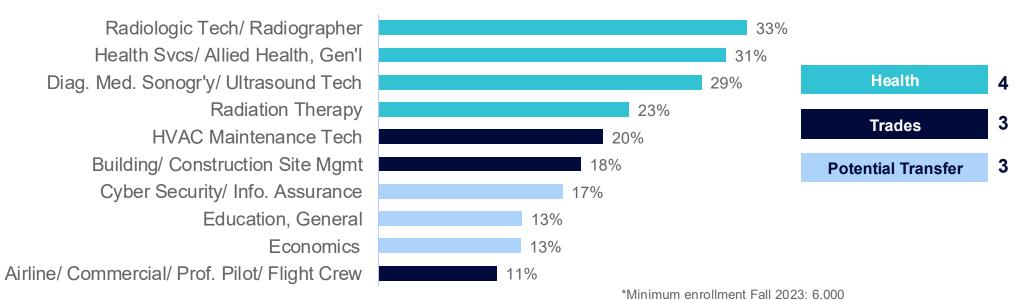


Associate: Fall 2024 Year-over-Year Growth

At the associate level, Radiologic Tech/Radiographer grew 33%.

US Fastest-Growing New Enrollment

Associate Programs Fall 2024 YoY



Source: PES Program Enrollment Dashboard

What is a Program Evaluation System?

Student Demand: Coursera

Employment: Current Indicators

Nuventive Program Management



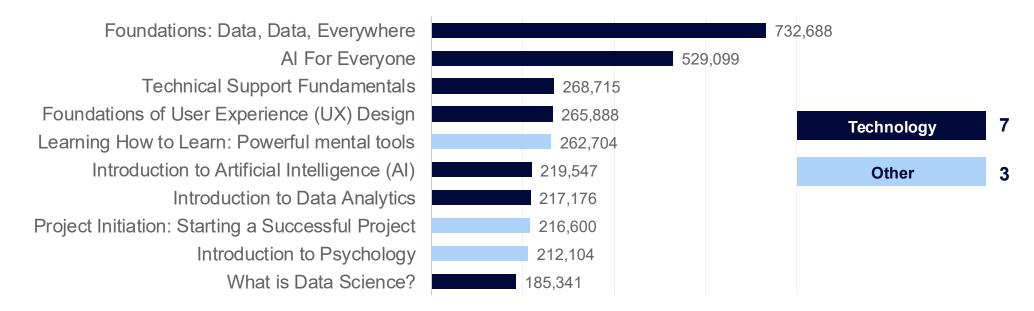
Non-Degree Demand: Coursera

As of March 2025, almost 145 million learners since inception (2012).

■ From March 2024 to 2025, Foundations: Data, Data, Everywhere enrolled 732, 688 students.

Highest Enrollment Volume

March 2024 to 2025





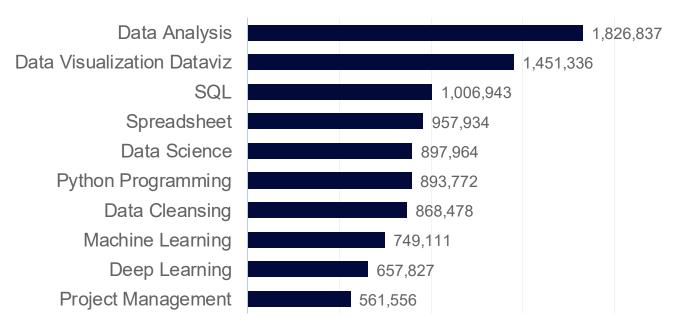
Non-Degree Demand: Most Skills Taught on Coursera

From March 2024 to March 2025, Data Analysis was the most-taught skill.

All the 10 most frequently taught skills were in technology.

Highest Skills Volume

March 2024 to 2025



Source: PES Non-Degree Dashboard, Coursera

What is a Program Evaluation System?

Student Demand

Employment: Current Indicators

Nuventive Program Management



Commonly available data sources link programs to direct prep occupations.

According to direct prep jobs data, Art/Art Studies grads are prepared for eight occupations.

Two of these require education beyond an associate degree – including the largest.

Direct Prep Job Postings, Art/Art Studies March 2025



Source: NCES Direct Prep Crosswalk, Gray DI's Job Postings Dashboard

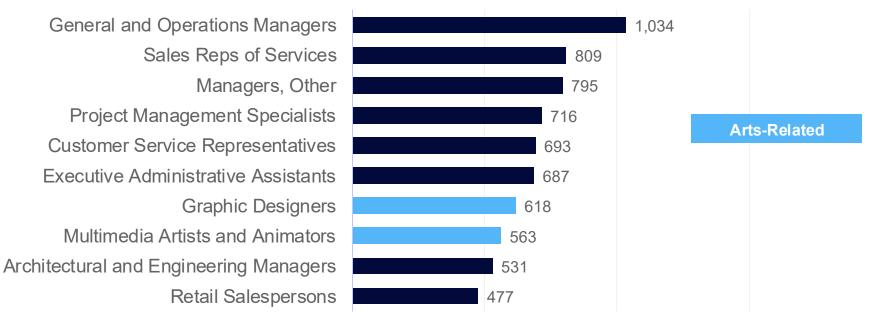


Data on almost almost 19,000 graduates with an Associate in Art Studies shows 740 occupations.

None of the Direct Prep occupations make the top 10 occupations for Art Studies graduates.







Source: Gray DI's Alumni Insights Dashboard



US Job Postings Trends

In March, job postings rose 11% year-over-year.

US Job Postings

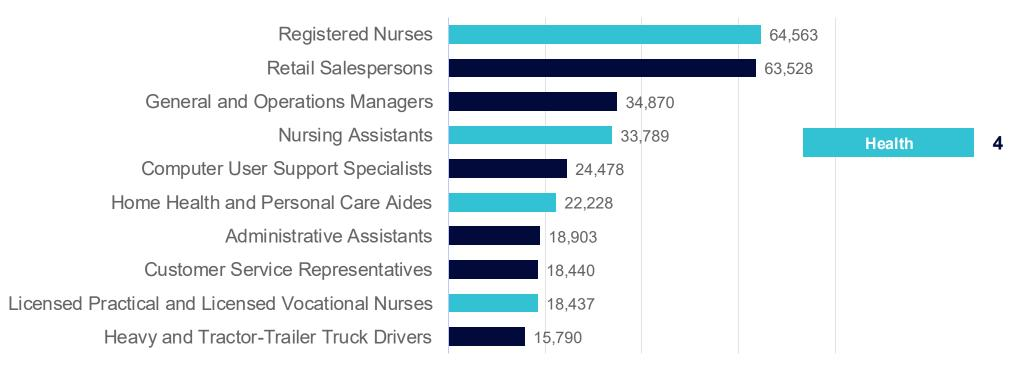




Highest Job Postings Volume, Certificate and Associate

Highest Job Postings Volume

March 2025, Associate and Certificate Level

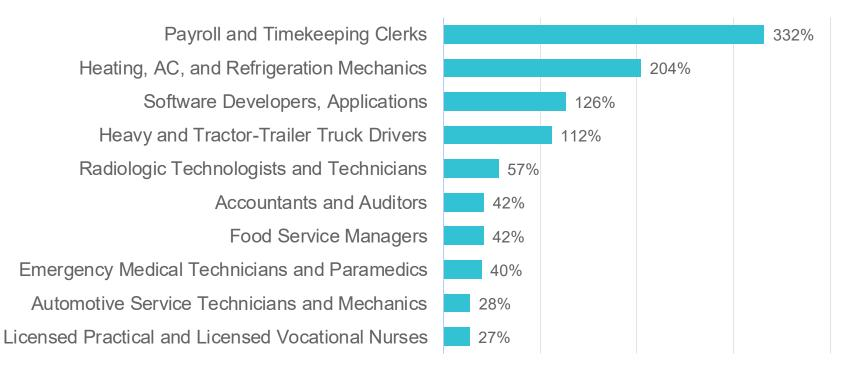




Fastest-Growing Job Postings, Certificate and Associate

Fastest-Growing Job Postings Volume*

March 2025, Associate and Certificate Level, YoY

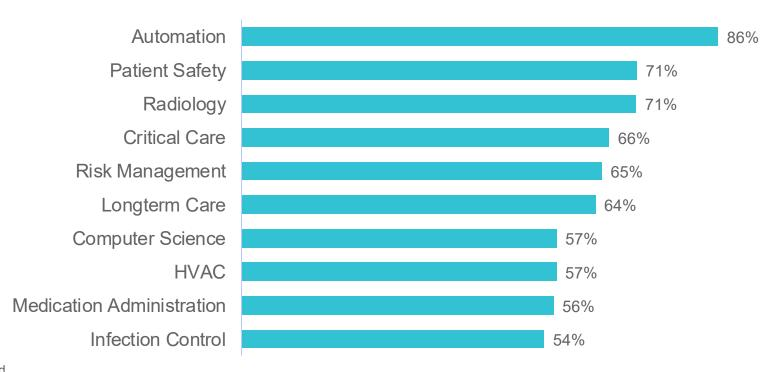




Which skills are growing in demand in the US?

There is an increasing need for automation skills.





What is a Program Evaluation System?

Student Demand

Employment: Current Indicators

Nuventive Program Management



Foster a Culture of Data-Informed Improvement



Nuventive...



What is a Program Evaluation System?

Student Demand

Employment: Current Indicators

Nuventive Program Management



- In March, Google searches for academic programs rose 45% year-over-year.
 - Computer Programming searches grew by 602% year-over-year.
 - Average cost-per-click rose 3% year-over-year.
- In Fall 2024, enrollment increased at the certificate level by 5% and at the associate level by 3%.
 - Autobody/Collision and Repair Tech enrollment grew 33% year-over-year.
 - Among associate programs, Radiographer grew the most at 33%.
- Associate in Art/Art Studies grads go into 740 occupations, not eight. Most are not directly related to their major.
- In March, Registered Nurses had the highest volume of job postings.
 - Payroll and Timekeeping Clerks grew the most year-over-year by 332%.
- There is a growing demand for skills in automation and patient safety.



Resources

Monthly Demand Trends Webinars

Date	Topic
Wed., May 28 th	Community Colleges 2 PM ET
Thurs., May 29 th	Four-Year and Above 2 PM ET

The Course



The Book on Program **Evaluation and Management**

